

TILE

9190-A-UG-2

## Suggested Uses

- Shower drain
- Patio drain / Atrium drain Other wetted area floor drains

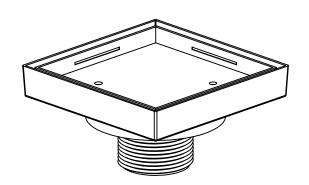
## **Features**

- Create "invisible drain" by allowing inlay of tile/stone to drain cover to match surrounding tile/stone
- Available in 5 finishes, including 4 PVD finishes
- All brass decorative frame with no visible screws (patent pending)
  Frame surface is foot friendly with no sharp edges
  Rigid frame construction will not dish or bend
  Square frame design for easy floor design and installation
  Outlet flow rate 10 gpm (38 Lpm) with 1/4" head of water
  Includes removable debris strainer with inner frame removal tool
  Allows for upgrade of common shower drains with 2" IPS

- Allows for upgrade of common shower drains with 2" IPS collar (e.g Oatey, Jones-Stephens, AB&A, etc.

**Codes/Standards Applicable**Meets or exceeds the following at date of manufacture:

ASME A112.18.2/CSA B125.2



(Patent Pending)

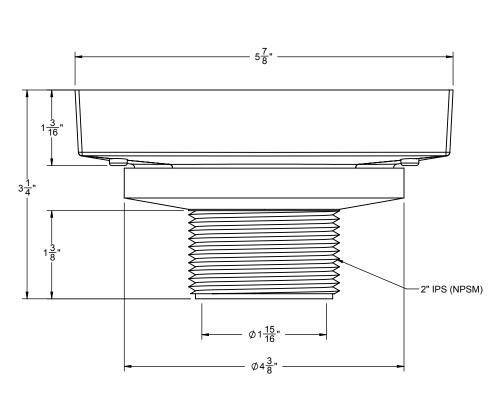


Figure 3A. INNER FRAME

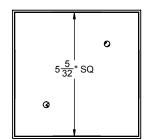


Figure 3B. OUTER FRAME

SHOWN WITH DEBRIS STRAINER

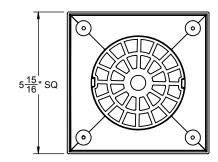
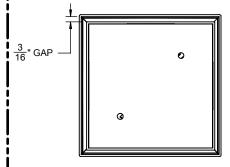


Figure 3C. OPEN AREA = 4.49 in<sup>2</sup>



ALL DIMENSIONS SHOWN TO NEAREST 1/16"