## **TOTO**®

# TL211SD12

### Keane<sup>®</sup> Single-Handle Lavatory Faucet

#### FEATURES

- WaterSense certified low-flow 1.2 gpm (4.5 lpm) faucet
- Lever handles
- Brass construction
- Ceramic disk mixing cartridge
- Metal pop-up drain assembly included

#### COLORS/FINISHES

- #CP Polished Chrome
- #BN Brushed Nickel
- #PN Polished Nickel

#### **OPTIONAL ACCESSORIES**

- THP3158#CP 4" Cover Plate
- 71244T8CC 8" Cover Plate

#### CODES/STANDARDS

- Complies with federal and state lead-free legislation
- Meets or exceeds ASME A112.18.1/CSA B125.1, NSF 61-9, NSF 372
- Certifications: IAPMO(cUPC), EPA WaterSense, California Energy Commission (CEC), State of Massachusetts and others
- Code Compliance: UPC, IPC, NSPC, NPC Canada, California Green Building Code, City of Los Angeles Water Efficiency Ordinance, City of New York and others
- ADA compliant



#### PRODUCT SPECIFICATION

The single-handle lavatory faucet shall have a maximum flow rate of 1.2 gpm (4.5 lpm). Product shall have lever handle. Product shall have a brass construction. Product shall have a ceramic disk mixing cartridge. Product shall include metal popup drain assembly. Product shall be TOTO Model TL211SD12#\_\_\_\_.



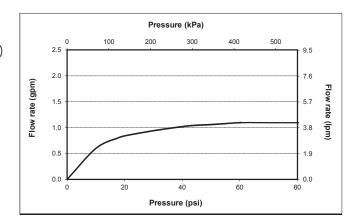
#### Keane® Single-Handle Lavatory Faucet

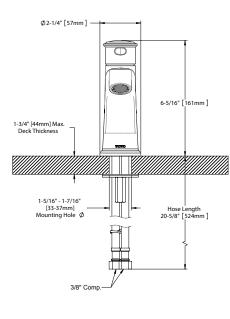
#### **SPECIFICATIONS**

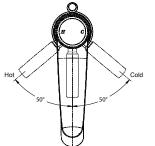
- Lifetime Limited Warranty Warranty ٠ (Residential Use)
  - One Year (Commercial Use) Brass
- Material Maximum Flow Rate

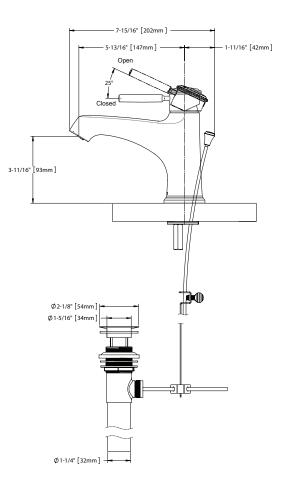
.

- 1.2 gpm (4.5 lpm) 15"Lx 7-3/4"Wx 3"H Shipping Dimensions
- 5.0 lbs.
- Shipping Weight









TOTO

These dimensions and specifications are subject to change without notice