



# www.rohlhome.com



# TRADITIONAL FILTER FAUCET

Perrin & Rowe® Filtration featuring "Triflow® Technology"

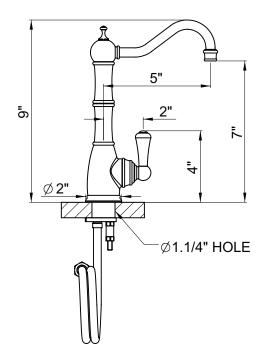
# **UKIT1621L**

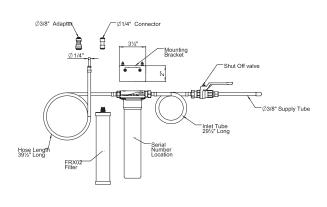
FEATURES FINISHES WARRANTY

- Metal lever handle only
- Brass construction
- Faucet made in England. Filter made in Switzerland.
- Ceramic disc control cartridge
- Not suitable for R.O. systems or instant hot systems
- 5" reach swivel spout
- 9" overall height
- 1 3/4" max. installation depth on deck

- Polished Chrome
- Polished Nickel
- English Bronze
- Inca Brass\*
- Satin Nickel

• Limited Lifetime









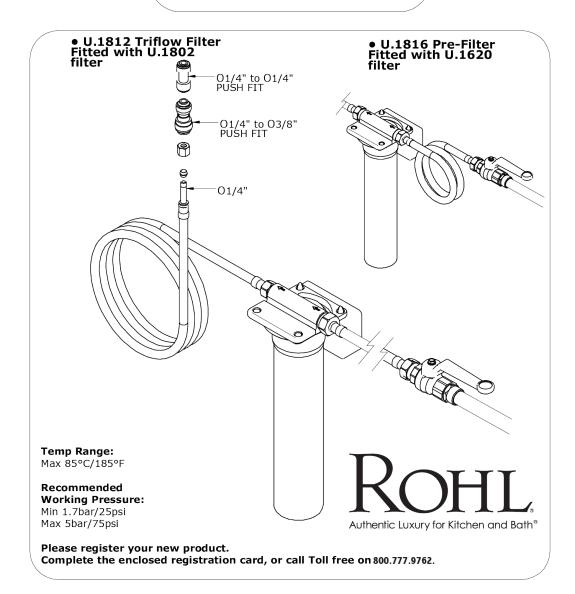


# Installation Instructions



## **The Triflow Kitchen Collection**

# **Filter Installation Guide**

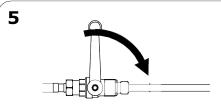






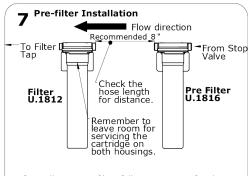


### Installation Instructions

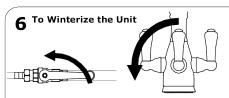


Turn on the main supply valve. Run the filtered water for 2 minutes to flush the system, and carefully check the system for leaks. The system is now ready for use.

For optimum filter performance when using the U.1802 filter cartridge use the stop valve to set a water flow of 0.4gpm to 0.5gpm max.



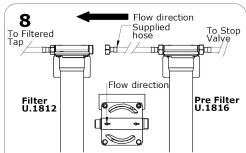
If installing a Pre-filter follow steps 1-3 for the second bracket taking into account the hose length supplied from the Pre-filter to the filter.



Shut off mains supply. A stop valve was supplied with the system for this purpose, and will be located on the adjacent pipe work.

If you plan to be away from home for extended periods, carry out the procedures above, to prevent the risk of freezing. Freezing will invalidate the warranty.

Turn the filtered lever on the faucet to the on position. This will confirm the water supply is off, and release the pressure in the system.



Tighten the hoses from the stop valve to the housings following the flow of the water shown on the cap. When installing the Pre-filter the system flows from the stop valve to the Pre-filter and on to the filter housing and then up to the filter tap.

#### **IMPORTANT NOTES**

Do not use with water, that is microbiologically unsafe or of unknown quality without adequate disinfection before or after the system. Systems certified for cyst reductions may be used on disinfected waters that may contain filterable cysts.

Please ensure that the installation complies with applicable State & local plumbing codes.

System is to be supplied with cold water only.

#### **CARE & MAINTENANCE**

Wipe down after use to avoid water spotting and mineral build up.







### Installation Instructions

The Perrin and Rowe Collection Filter Installation Guide

Congratulations on the purchase of your Perrin and Rowe/Triflow filtration Product. Correctly installed and with sensible care, this product will give you many years of trouble free service.

#### IMPORTANT INFORMATION

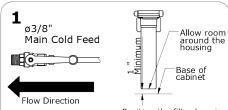
These are instructions for Triflow filters and the optional add on pre-filter version of the model you are installing. Please read carefully to ensure correct installation.

Before you proceed... We recommend you engage the services of a registered plumber to install this product.

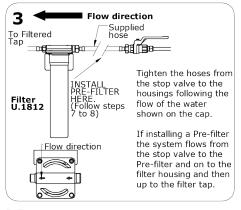
In addition to the guide below it is essential that the written information overleaf is carefully read and understood.

#### Preparation for Installer

Flush the plumbing system before installing the Kitchen product.

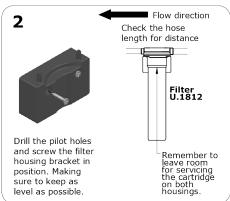


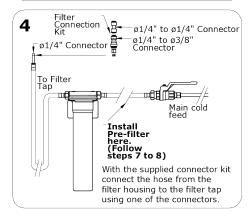
Install the supplied stop valve in an easily accessible area to allow access to turn off the water supply in the future, for servicing and cartridge replacement. Position the filter housing leaving room around it for future access and cartridge replacement. Mark the screw holes ready for pilot holes. Leave room for the Pre-filter housing if necessary.





3 Parker Irvine, CA 92618 800-777-9762 www.rohlhome.com Ensure you have the correct fittings to connect to the filter faucet







Authentic Luxury for Kitchen and Bath<sup>e</sup>



# www.rohlhome.com

## Installation Instructions

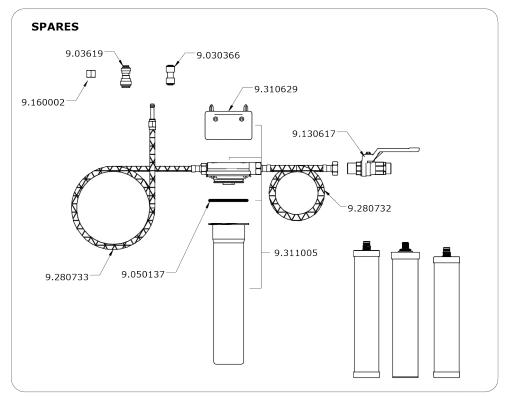
#### **ROHL WARRANTY POLICY**

All products supplied by ROHL carry warranties against manufacturing defects.

Triflow products carry a Limited Lifetime Warranty.

ROHL LLC will provide free of charge, as its options, replacement part(s) or product (or a comparable alternative product) to replace those which have proven defective in materials or workmanship.

For full ROHL LLC WARRANTY please contact ROHL or visit www.rohlhome.com





**Cartridge Service** 

ROHL 3 Parker Irvine, CA 92618 800-777-9762 www.rohlhome.com The U.1812 Inline Filter System has been tested & certified by the Water Quality Association according to NSF/ANSI 42 & 53 for the performance claims as verified and substantiated by the test data.





Katadyn of Switzerland Exclusive manufacturers of the FRX02 Filter Cartridges for Triflow

Perrin and Rowe is a registered trademark of TCL Ltd.

9001816U Issue 6