

LET THERE B E DESIGN.

FEATURES

- Premium 304 Grade Stainless Steel
- Solid Mount Construction
- Concealed Installation Hardware
- Solid End Cap provided for side opposite to the door for a seamless look



No Rosette

Medium Rosette Large Rosette (Dia 1 1/2")

(Dia 1 1/4") **COLLECTION MASTERPIECE**

DOUBLE KNOB

Model		Product	Finishes Available
MST-KND <u>XX</u> - <u>XX</u>		Double Knob	Multiple finishes available. Over 23 finishes to choose from.
finishes	Polished (-P)	Antique Copper (-ACOP)	Polished Gold (-PGLD)
	Brushed (-B)	Polished Brass (-PBRS)	Brushed Copper (-BCOP)
	Brushed Gold (-BGLD)	Matte White (-WHT)	Brushed Rose Gold (-BRGD)
	Matte Black (-BLK)	Brushed Modern Bronze (-BMBRZ)	Brushed Black (-BRBLK)
	Oil Rubbed Bronze (-ORB)	Glossy White (-GWHT)	Polished Black (-PBLK)
	Brushed Brass (-BBRS)	Polished Rose Gold (-PRGD)	Antique Nickel (-ANKL)
	Brushed Bronze (-BBRZ)	Unlacquered Brass (-UBRS)	Black Nickel (-NKBL)
	Antique Brass (-ABRS)	Polished Nickel (-PNKL)	

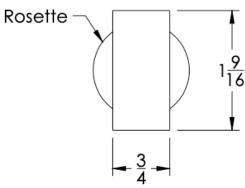
Double Knob shown with a Medium Rosette

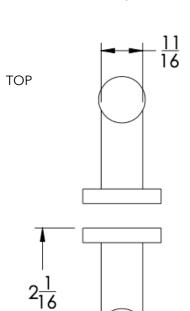


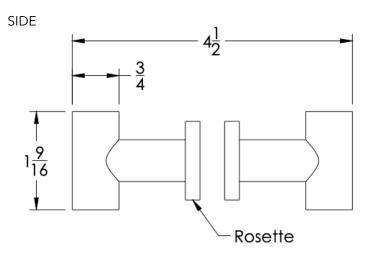


No Rosette	Medium Rosette (Dia 1 1/4")	Large Rosette (Dia 1 1/2")
MST-KND-NR	MST-KND-MR	MST-KND-LR













No Rosette

Medium Rosette (Dia 1 1/4")

Large Rosette (Dia 1 1/2")

Installation Notes: Center to center hole drilling dimension are same as mentioned in column. <u>Diameter of glass hole for installation is 1/2".</u>

Standard hardware supplied can accommodate glass thicknesses 1/4" to 1/2". Please contact us for custom hardware in case glass thickness exceeds 1/2".

Dimensions in inches

NOTE: Dimensions subject to change without notice.