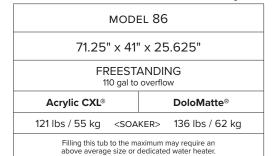
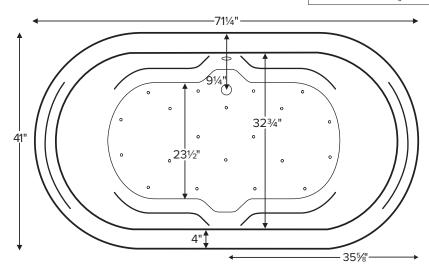




Features integral armrests

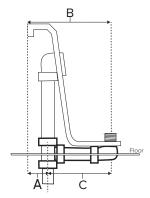
Harmony 2



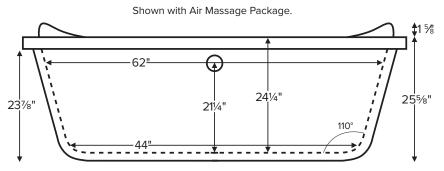


Drain Rough-In Measurements

Α	В	С	
23/8"	91/4"	6%"	



Requires use of a wall-mounted or freestanding tub filler.





ELECTRICAL COMPONENTS & SPECIFICATIONS

Hydrotherapy Package	Components Included	110V GFCI	
Air Massage	heated blower	1-15 amp	
Air Massage Elite	heated blower, chromatherapy	1-15 amp	

Electrical requirements may change with the addition of optional therapy components.

See specific option details or installation information CSA Certified C/US; B45.5/IAPMO ANSI Z124.1 and ANSI 112.19.7

See the Installation & Operation Manual for more details. MTI's Customer Service: Monday-Friday 8am-6pm EST

800-783-8827 or service@mtibaths.com

- Before discarding tub packaging, check for accessories that may be packaged inside.
 All product measurements are ±1/2".
 Specifications and configurations are subject to change without notice.
 Measurements herein supersede all others published prior to publication date below.

IMPORTANT ORDERING & INSTALLATION INFORMATION:

- · Before ordering or installing, please consider future access to equipment.
- · Comes equipped with an access panel on the drain side for installation of waste and overflow.
- Air baths require job site preparations for remote mounting the blower.
- Hydrotherapy equipment may ship loose for remote installation depending on tub model. See package content on the following page for details.
- MTI will eliminate the access panel upon request. Installation will be more difficult.
- · Faucet valves cannot be installed on this tub model.
- Radiance placed on floor locations will affect placement of air jets.
- All tubs are compliant with ASTM C 1028-07 coefficient of friction. DoloMatte meets ANSI A137.1/A326.3 coefficient of friction and AS HB198:2014 slip tests.

Harmony 2 MODEL 86 71.25" x 41" x 25.625"

Hydrotherapy	Package Contents	Acrylic CXL®		DoloMatte [®]	
Packages		Part #	MSRP	Part #	MSRP
Soaker	Soaking bath - no jets; includes a pre-leveled foam base.	S86	\$5,505	S86DM	\$6,225
Air Massage	20 air jets, heated air blower, pre-leveled foam base. Blower and control boxes must be remote located.	AST86	\$8,790	AST86DM	\$9,510
Air Massage Elite	30 air jets, heated air blower, Chromatherapy LED lighting, Spa Mode, pre-leveled foam base. Blower and control boxes must be remote located.	AE86	\$10,500	AE86DM	\$11,220

RECOMMENDED SENSORY THERAPIES

Chromatherapy

(LE) \$800 underwater lighting 2 LED lights included

Audiotherapy

(STEREOBT) \$1,390 2 transducers with bluetooth and amplifier

(BTREMOTE) \$600 bluetooth remote

(STEREOH202) \$1,575 4 transducers

Thermaltherapy (RAD100) \$1,595 Radiance® 2 heated zones included

Options Must be ordered at time of purchase

Standard Colors White (CWH) DoloMatte available in matte white only. Biscuit (CBS) Not available for DoloMatte.

Quick Ship reduces lead time (QSPRI) \$430

Please call for availability

Textured Bottom (TXTBTM) Acrylic CXL® only \$105

DoloMatte® exceeds ANSI A137.1/A326.3 and AS HB198 slip tests.

Virtual Spout high-flow integrated tub filler (FPMJ) \$450

Grab Bars from \$330 (1 set of 2)

Grab bars are factory-installed to the left and right of the overflow. Go to Acrylic Tub Options on mtibaths.com, for details before ordering.

Color and finish selections vary.

Decorative Towel Bar

Chrome (CHTOWEL) \$545, Brushed Nickel (BNTOWEL) \$545

Accessories

amplifier not included

Pillows from \$180

Teak Bath Mat (TKMAT3018) \$815

Custom sizes also available. Contact MTI for details and pricing.

Slatted (TK-TRAY1) \$500 Solid (TK-TRAY2) \$570

Floor-Mounted High-Flow Tub Filler

Contemporary

Chrome (FILLC) \$1,480

Brushed Nickel (FILLBN) \$1,710

Faucet Stand SculptureStone® Standard

Small 3-hole capacity 141/4" w x 213/4" h

Matte (STAND) **\$725**

Large 5-hole capacity 22" w x 21¾" h

Matte (STANDL) \$855

+\$430 gloss finish upcharge (SSGLOSSSNK)

Harmony 2 MODEL 86 71.25" x 41" x 25.625"

Cable Driven

Turn the overflow knob clockwise to open the drain, then counterclockwise to close the drain.



Drain Finishes - PVC Drain Kit White/Bone/Biscuit (WOCDW) \$440 Chrome (WOCD) \$410 Brushed Nickel (WOCDBN) \$490 Polished Nickel (WOCDPN) \$540 Oil-Rubbed Bronze' (WOCDOR) \$550 Polished Brass (WOCDBR) \$690 Special Finishes* (WOCDSF) \$1,135

Lift & Turn

Simple lift & turn to open. Lift, turn & release to close.



Drain Finishes - PVC Drain Kit Chrome (WOC) **\$185** White (WOW) **\$245** Brushed Nickel (WOBN) **\$305**

MTI does not offer a brass body cable drain kit.

Toe Tap Push down on drain cover to open and close.



Round Overflow - PVC Drain Kit Chrome (WOTTC) \$380 Brushed Nickel (WOTTBN) \$385 Polished Nickel (WOTTPN) \$385 Special Finishes* (WOTTSF) \$1,145



Rectangular Overflow - PVC Drain Kit Chrome (WOTRC) \$470 Brushed Nickel (WOTRBN) \$430 White (WOTRW) \$525



Round Overflow - Solid Brass Drain Chrome (WOTTSBC) **\$810** Brushed Nickel (WOTTSBBN) **\$810** Polished Nickel (WOTTSBPN) **\$810**

Rectangular Overflow kit must be specified when the tub is ordered.

Slim-Line Overflow with Toe Tap Drain

Sleek low profile overflow is factory-installed • Overflow measures 4.5" x 1" Provides a deeper soak • Not available for commercial applications



Must be specified when the tub is ordered.

Available for select Designer Collection tubs only.

'Oil Rubbed Bronze finishes vary among manufacturers.
MTI has selected a finish that is compatible with many available.
To ensure best match, order as a Special Finish and submit a sample.

Slim-Line Overflow with Toe-Tap PVC Drain

Chrome (SLOTC) **\$500**Brushed Nickel (SLOTBN) **\$530**Polished Nickel (SLOTPN) **\$555**White (SLOTW) **\$430**



Slim-Line Overflow with Toe-Tap Solid Brass Drain

Chrome (SLOTSBC) **\$930**Brushed Nickel (SLOTSBBN) **\$935**Polished Nickel (SLOTSBPN) **\$935**White (SLOTSBW) **\$965**

See individual tub specification sheets for availability.

NOTE:

MTI does not warrant drain kits or finishes, though drain kits may carry a direct factory warranty from the manufacturer. Proper drain installation is the responsibility of the installer. MTI's tub warranty does not cover drain leakage.

^{*} Allow 2-4 weeks lead time for Special Finishes. Send sample for best match.