

### MicroDerm™ Therapeutic Bath Features \_

- 59-1/2" x 32" x 12-1/2" rectangular bathtub
- MicroDerm<sup>™</sup> microbubble technology
- Sculpted armrests and lumbar backrest
- One pillow
- Drop-in installation
- Two decorative handles
- Mansfield® Limited Ten Year Warranty
- Available in standard colors (white, bone, biscuit and almond) and premium colors\* (British khaki, black and ice gray)



Model 5253

# Options \_

| Cable Drain |                                  | Lift and Turn Drain |         |                   |  |
|-------------|----------------------------------|---------------------|---------|-------------------|--|
| Model #     | Description                      |                     | Model # | Description       |  |
| SW1319      | Standard Colors                  |                     | PF1320  | Polished Chrome   |  |
| SW1320      | Polished Chrome                  |                     | PF1321  | Everbrass (PVD)   |  |
| SW1321      | Everbrass (PVD)                  |                     | PF1322  | Brushed Nickel    |  |
| SW1322      | Brushed Nickel                   |                     | PF1323  | Oil Rubbed Bronze |  |
| SW1323      | Oil Rubbed Bronze                |                     |         |                   |  |
| SWP150      | Factory installed nailing flange |                     | SWA200  | Custom Pillow     |  |
| SWAP00      | Nailing flange kit               | Namigle 44          | 7053    | Removable Apron   |  |

| Trim    |   |  |  |  |  |
|---------|---|--|--|--|--|
| Model # | Description                                   |  |  |  |  |
| -       | Color-match trim included for standard colors |  |  |  |  |
| MD1335  | Polished Chrome (for premium colors)          |  |  |  |  |



<sup>\*</sup>additional charge will apply

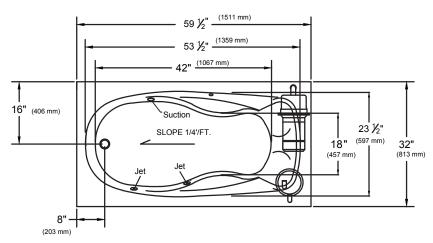


## **Specifications**

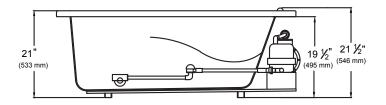
| Model # | Description                       |
|---------|-----------------------------------|
| 5253    | 59-1/2" X 32" X 21-1/2" Rectangle |

| Specification              | Description  | Specification        | Description                      |
|----------------------------|--|----------------------|----------------------------------|
| Material                   | Acrylic, fiberglass reinforced   | Number of Jets       | 2                                |
| Construction               | Self-contained, pre-plumbed bath system, mounted on a pre-leveled base | Water Capacity       | 42 gal. (min.)<br>52 gal. (max.) |
| Pump Motor                 | 120V, 10 Amp, 60 Hz<br>Thermally protected                             | Floor Loading Weight | 47 lbs. / sq. ft.<br>(229 kg/m²) |
| Electrical<br>Requirements | 120V, 20 Amp, GFCI protected circuits                                  | Shipping Weight      | 130 lbs.                         |
| On/Off Control             | Single Button electronic control, 20-minute time cycle                 | Warranty             | Limited Ten Year                 |

#### **Technical Information**

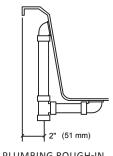


Pump locations shown for clarity. Available in Standard Location only.

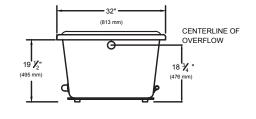


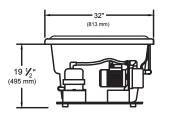
Rough-in measurements may vary 1/4" (+/-)

#### **OPTIONAL APRON AVAILABLE ON THIS MODEL**



PLUMBING ROUGH-IN





These dimensions are nominal and subject to change without notice.

When tested for compliance to the requirements of ASME A112.19.7M for "Whirlpool Bath Appliances" and ANSI Z124.1.2M "American National Standard for Plastic Bathtub and Shower Units", the tested units are found to comply and are acceptable for listing under IAPMO R & T.

Certified for permanent connection only.



**MADE IN USA**