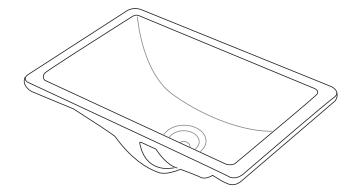


## **Ceramic Under Mount Bathroom Sink**

# Specification & Installation Guide

#### **FEATURES**

- · Design: Rectangular / Contemporary
- · Material: Vitreous China
- Type: Under mount
- Overflow: Yes
- Overall size: 18"(457 mm)L x 12-13/16"( 325 mm)W x 6-7/8"(175 mm)H
- Cut-Out size: 16-1/8"(410 mm)L x 11-1/4"(286 mm)W \*Use template
- Basin inside depth: 5-10/16" (142 mm)
- Drain hole: Diameter 1-3/4" (45 mm)
- · Basin clamp assembly included
- Packaging Dimensions:19"(483 mm) x 14"(356 mm) x 9" (229 mm)
- Weight: 16 lbs. / 7.27 kgs.



## **FINISHES**

White

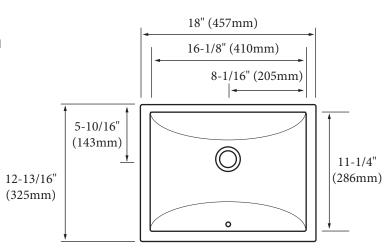
### **COMPLIANCE**

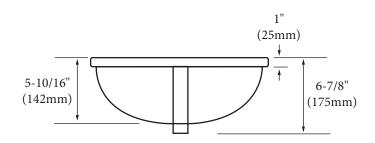
CSA B45.5-11/IAPMO Z124-11

#### INSTALLATION

Ensure template dimensions correspond to those of the lavatory being installed. Madeli is not responsible for cutout errors if the incorrect template is used. Follow the installation guide to install

Lavatory will comply with ADA when installed per section 606 Lavatories and Sinks of the 2012 ADA standards for Accesible Design. For the under-mount installation, countertop thickness cannot be over 1" (25 mm) for ADA compliance.





For clarification, please contact Madeli Customer Care at (800)-819-6988 or (305)-718-8817 Ext. 1

All dimensions are approximate and subject to standard tolerance. Specifications subject to change without prior notice.