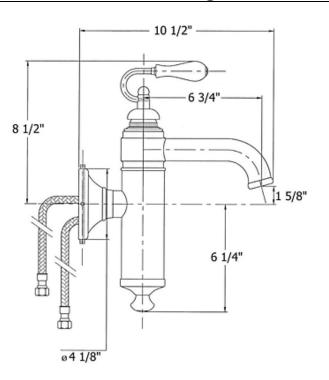
4106 - 'Estelle' Single Lever Mixer Wall Mounted



Technical Information

- IAPMO: NSF/ANSI 61, NSF/ANSI 372 & ASME A112.18.1/CSA B125.1 certified.
- Uses Flühs ceramic cartridge.
- Maximum flow rate is 1.2 GPM with low flow restrictor.
- 3/8" braided female supply line hoses.
- To order complete Estelle Handle Set, please order Part# 95013263XX or 95013220XX. (XX = Finish Code, 63 = Finished Wood and 20 = White Ceramic Handle).
- Available finishes are French Weathered Copper & Brass (46),
 French Weathered Brass (47), Polished Chrome (48), SoliBrass (49),
 Lacquered Matte Black Nickel (50), Polished Brass (55), Polished
 Nickel (56), Brushed Nickel (57), Polished Copper & Brass (58),
 Weathered Copper & Brass (59), Satin Nickel (60), Antique
 Lacquered Copper (67), Antique Lacquered Brass (68), Weathered
 Brass (70), Lacquered Polished Black Nickel (71) and Lacquered
 Polished Copper (80).
- Please See Cleaning Instructions: http://herbeau.com/CleaningAll.pdf
 For Finish Care and Maintenance Information.

Please follow example when ordering parts for 'Estelle' Mixer

• To order part#14 – Estelle Spout

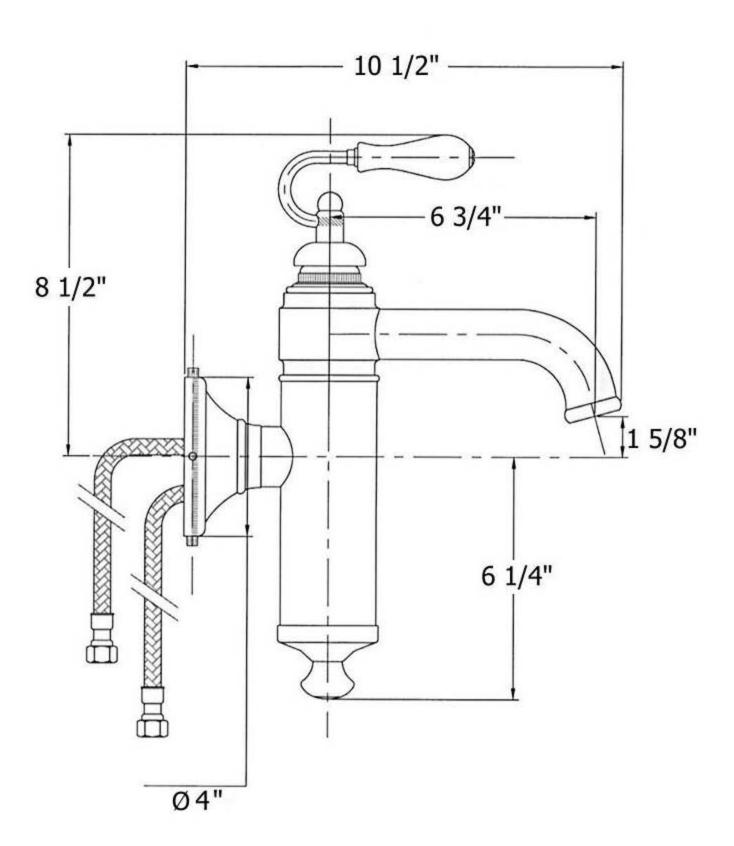
o 950010xx

• Please substitute finish number needed in place of XX



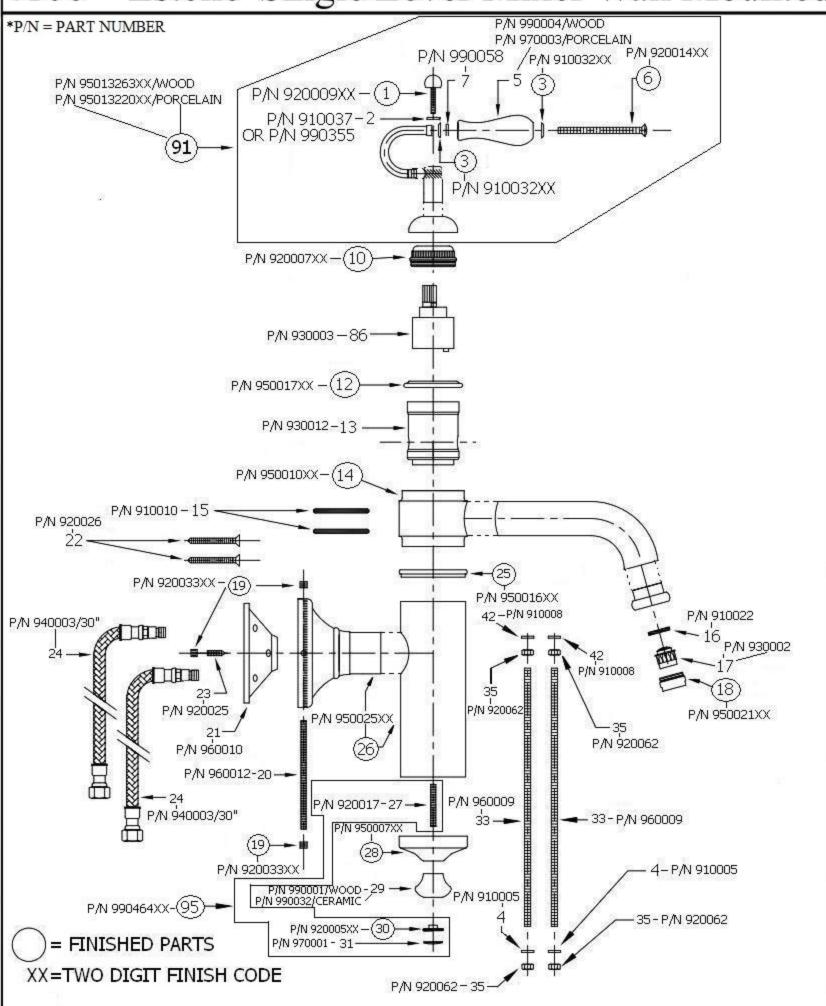


4106 - 'Estelle' Single Lever Mixer Wall Mounted



Copyright©2017 Herbeau Creations. All rights reserved. All product and specifications are subject to change without notice. Herbeau Creations is not responsible for typographical and/or dimensional errors. Typographical errors are subject to correction.

4106 - 'Estelle' Single Lever Mixer Wall Mounted



Copyright©2017 Herbeau Creations. All rights reserved. All product and specifications are subject to change without notice. Herbeau Creations is not responsible for typographical and/or dimensional errors. Typographical errors are subject to correction.