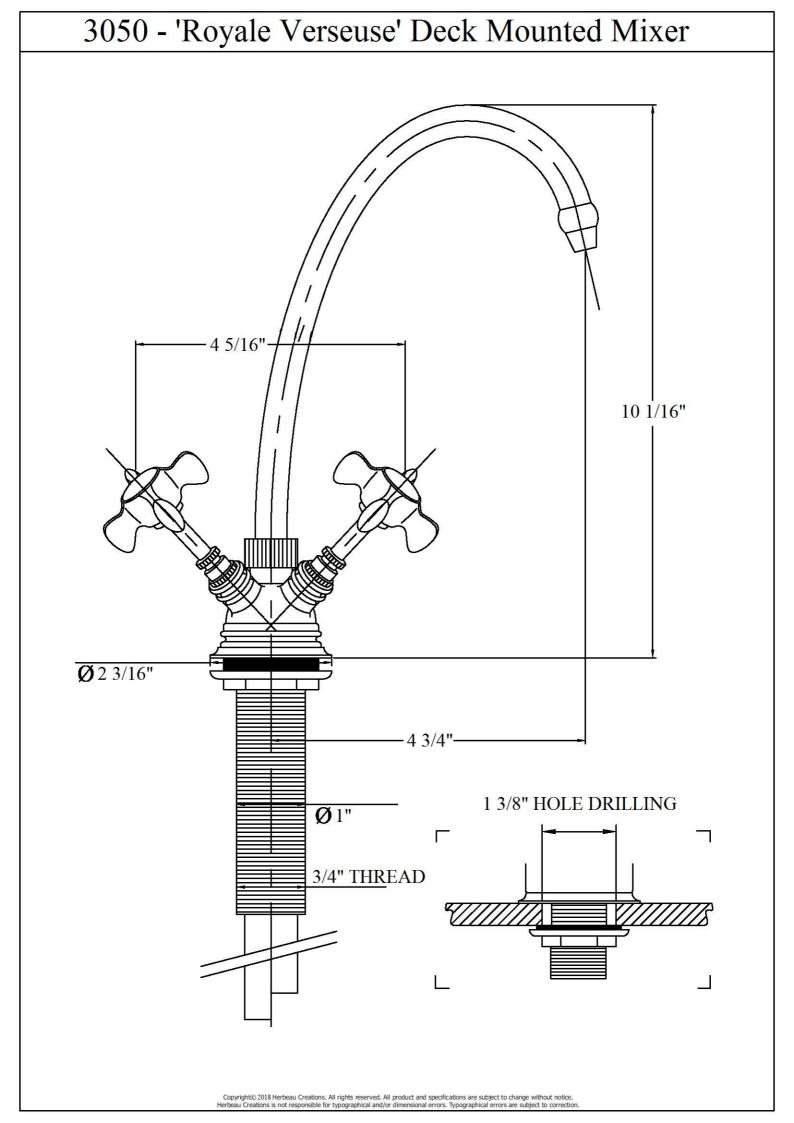
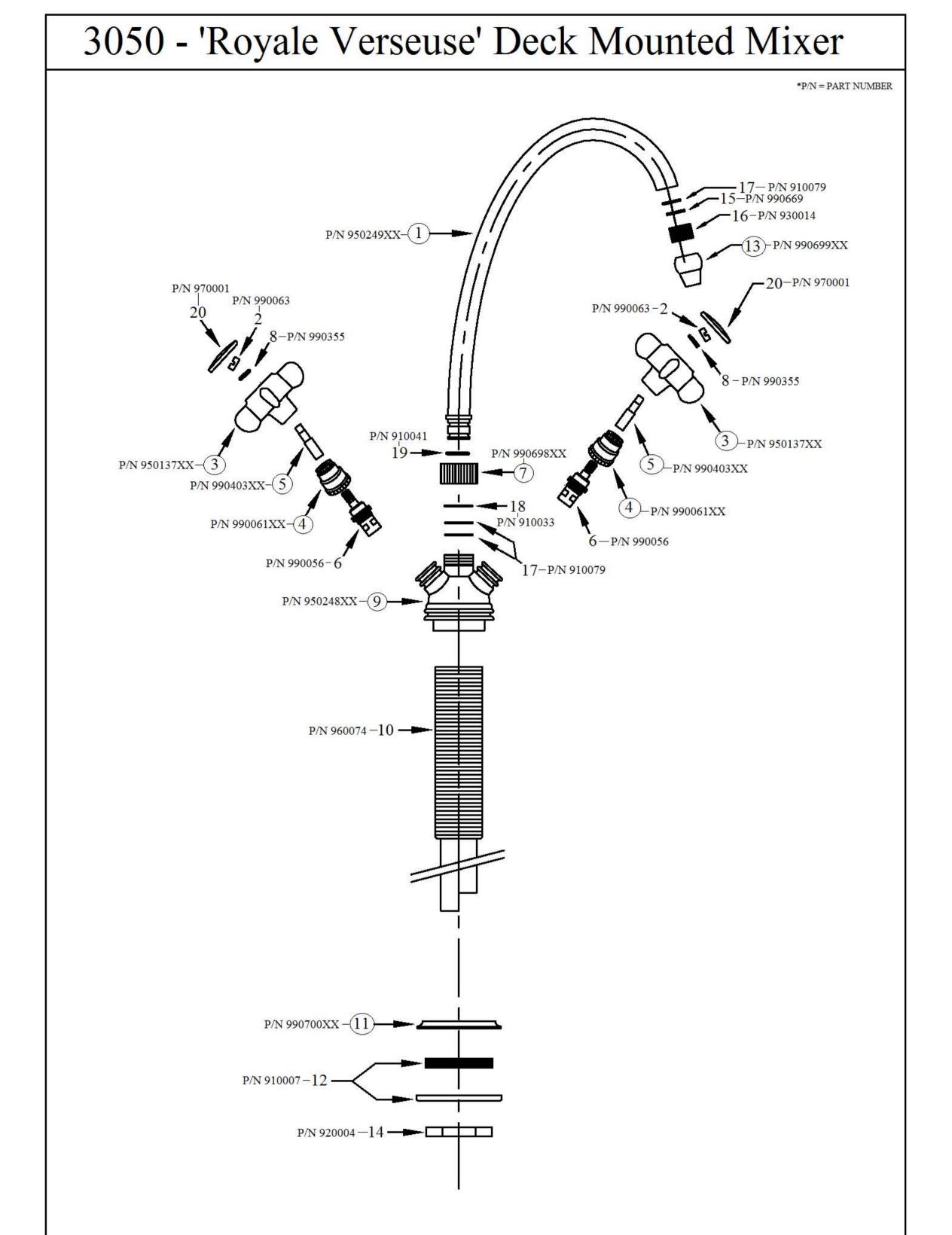
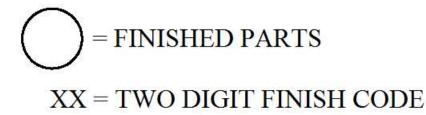
3050 – 'Royale Verseuse' Deck Mounted Mixer		
	Part #	Description
	01	Royale Verseuse Spout
	02	Brass Handle Screw
	03	Cross Handle
	04	Cartridge Cover
	05	Cross Handle Stem
4 5/16* / // ·	06	¹ / ₄ Turn Ceramic
		Cartridge
	07	Locking Collar
	08	Washer
	09	Verseuse Deck Mount
		Body
Ø 2 3/16"	10	Threaded Stem
4 3/4"	11	Escutcheon
Ø1" 1 3/8" HOLE DRILLING	12	Metal Ring & Rubber
		Washer
3/4" THREAD	13	Aerator Cap
	14	Hex Nut
	15	Flow Restrictor
	16	Aerator
Technical Information	17	Rubber O-Ring
	18	Nylon Clip
• NSF / ANSI 61 & 372 / ASME A112.18.1 / CSA B125.1 /	19	Rubber O-Ring
CEC AB1953 / WATERSENSE certified.	20	Herbeau Ceramic Insert
• Maximum flow rate is 1.2 GPM with low flow restrictor.		
• 1 1/8" hole drilling.		
• 3/8" tube connections.		
• Cross handles.		
• ¹ / ₄ turn ceramic Flühs cartridges.		
• Available finishes are French Weathered Brass (47), Polished		
Chrome (48), SoliBrass (49), Lacquered Matte Black Nickel		
(50), Old Gold (52), Old Silver (53), Polished Brass (55),		
Polished Nickel (56), Brushed Nickel (57), Satin Nickel (60),		
Antique Lacquered Copper (67), Antique Lacquered Brass		
(68), Weathered Brass (70), Lacquered Polished Black Nickel		
(71) and Lacquered Polished Copper (80).		
Please See Cleaning Instructions:		
http://herbeau.com/CleaningAll.pdf For Finish Care and		
Maintenance Information.		









Copyright© 2018 Herbeau Creations. All rights reserved. All product and specifications are subject to change without notice. Herbeau Creations is not responsible for typographical and/or dimensional errors. Typographical errors are subject to correction.