

G-7280-LM46S







Information

- 1/2" pressure balance valve with diverter and trim
- 8" showerhead with 12" wall-mounted shower arm
- Showerhead features no-clog, easy-clean spray nozzles
- 6" contemporary tub spout
- Optional extension kit
- Showerhead flow rate ≤ 1.8 max gpm
- ADA
- CALGreen





- Anti-scald protection
- 1/2" universal inlets/outlets with male threads
- Built-in service stops
- Push-button diverter
- For use with tub & shower configuration
- Supplied with protective plastic guard





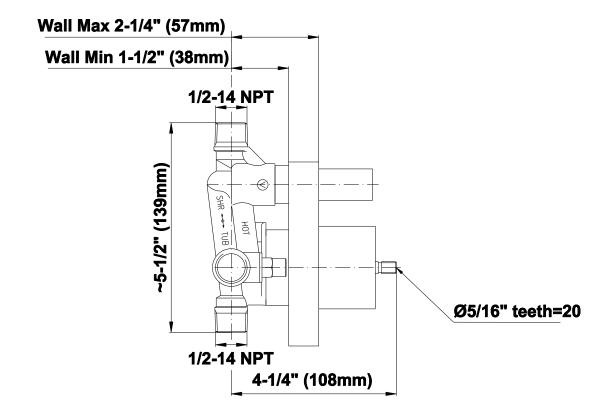


- Anti-scald protection
- 1/2" universal inlets/outlets with male threads
- Built-in service stops
- Push-button diverter
- For use with tub & shower configuration
- Supplied with protective plastic guard

Warranty

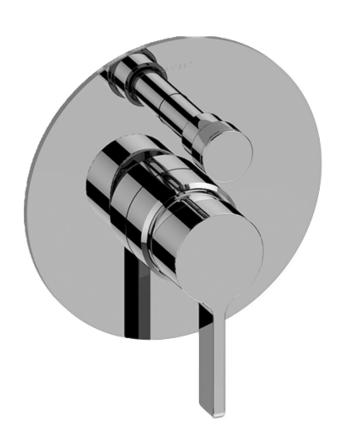
• Limited lifetime warranty

For complete warranty information go to www.graff-faucets.com/en-nam/warranty





G-7080-LM46S-T

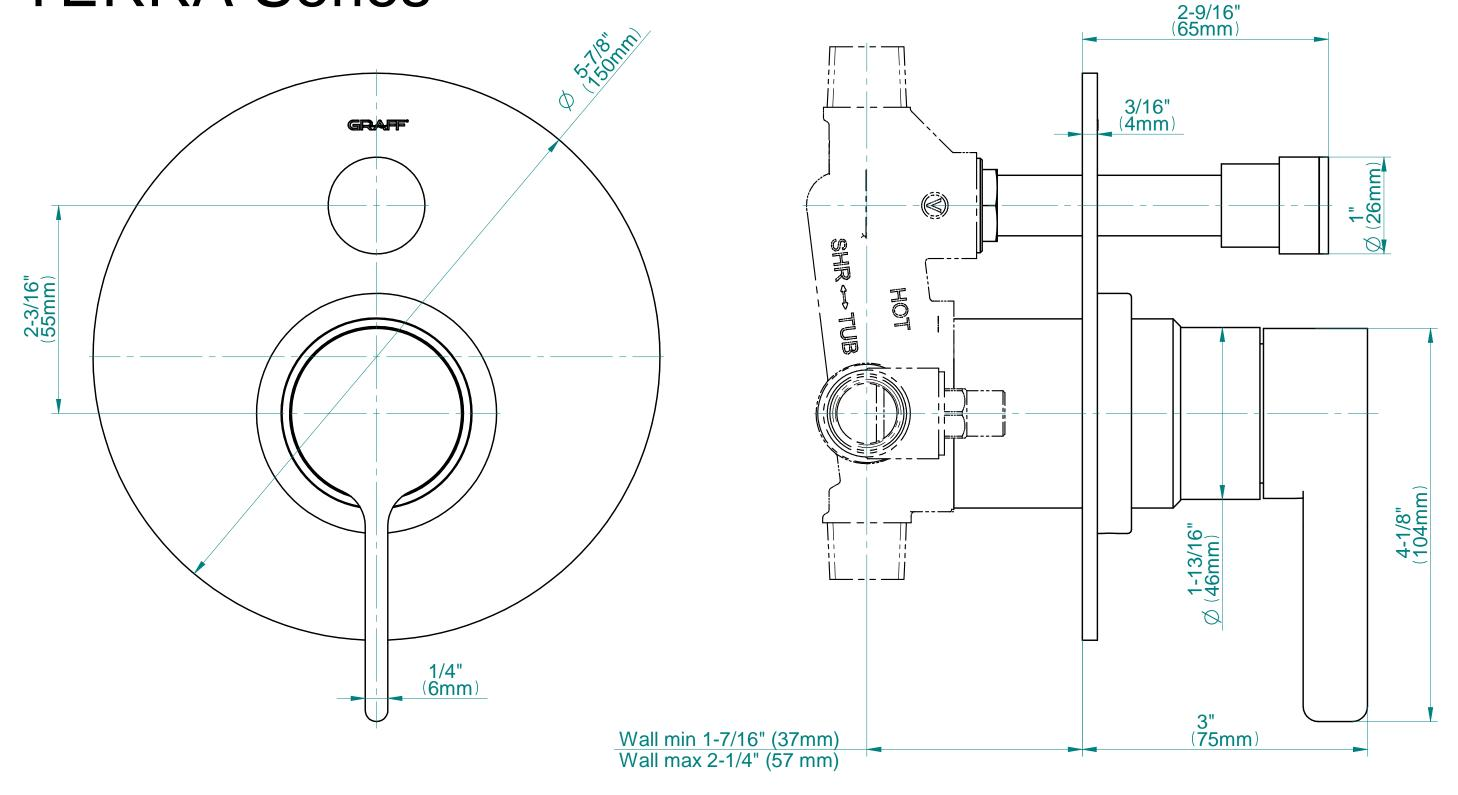


Information

- Single metal handle
- Decorative trim plate
- Includes push-button diverter
- Use with G-7055 Pressure Balancing Rough Valve
- ADA



G-7080-LM46S TERRA Series









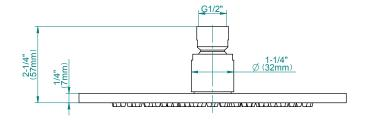
- 1/4" thick
- 169 no-clog, easy-clean rubber spray nozzles
- Recommended use with ceiling shower arm
- Recommended for use at no more than 10 degrees tilt
- Showerhead flow rate ≤ 1.8 max gpm
- CALGreen







- 1/4" thick
- 169 no-clog, easy-clean rubber spray nozzles
- Showerhead flow rate ≤ 1.8 max gpm



Available Finishes

- Polished Chrome G-8449-PC
- Brushed Nickel G-8449-PN
- Polished Nickel G-8449-BNi
- Unfinished Brass*
 G-8449-UB*
- Steelnox
 - G-8449-SN
- Olive Brass* G-8449-OB*
- Architectual Black with Chrome Accents*
 G-8449-PC/BK*
- Brushed Gold* G-8449-BAU

Code Compliance

CALGreen

Warranty

• Limited lifetime warranty

For complete warranty information go to www.graff-designs.com/en-nam/warranty

^{*} Special order finish- call for availability





- Includes arm and solid round flange
- 1/2" NPT male thread inlet
- For use with all showerheads





Gold



Polished Chrome



Polished Nickel



Brushed Nickel





Gunmetal



Matte Black Olive Bronze



Onyx PVD® Polished Brass



PVD





Architectural White



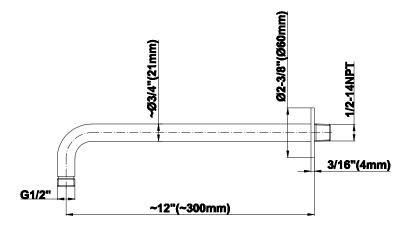


- Includes arm and round flange
- 1/2" NPT male thread inlet
- For use with all showerheads

Warranty

Limited lifetime warranty

For complete warranty information go to www.graff-designs.com/en-nam/warranty



Available Finishes

- Polished Chrome G-8503-PC
- Polished Nickel
 G-8503-PN
- Brushed Nickel G-8503-BNi
- Unfinished Brushed Brass*
 G-8503-UBB*
- Unfinished Brass*
 G-8503-UB*
- Matte Black*
 G-8503-MBK*
- Architectural Black* G-8503-BK*
- Architectural White* G-8503-WT*
- Steelnox (Satin Nickel)* G-8503-SN*
- Olive Brass* G-8503-OB*
- Gunmetal*G-8503-GM*
- Vintage Brushed Brass*
 G-8503-VBB*
- OR'osa PVD*
 G-8503-RG*
- Brushed OR'osa PVD*
 G-8503-BRG*
- Onyx PVD*
 G-8503-OX*
- Brushed Onyx PVD* G-8503-BOX*
- Polished Brass PVD*
 G-8503-PB*
- Brushed Brass PVD*
 G-8503-BB*
- 24K Brushed Gold*
 G-8503-BAU*
- 24K Gold*
 G-8503-AU*
- Gunmetal Distressed*
 G-8503-GMD*

^{*} Special order finish- call for availability





- Includes spout ring
- 1/2" NPT female thread inlet
- Tub spout flow rate ~ 19.8 gpm @60 psi





Gold



24K Brushed Brushed Brass Architectural **PVD** Black™





Nickel



Gunmetal





Matte Black Olive Bronze





Onyx PVD® Polished Brass PVD



Polished Chrome



Polished Nickel



Architectural White





- Includes spout ring
- 1/2" NPT female thread inlet

Available Finishes

- Polished Chrome G-8555-PC
- Steelnox® G-8555-SN
- Olive Bronze G-8555-OB
- Polished Nickel G-8555-PN
- Architectural Black™
 G-8555-PC/BK
- Architectural White G-8555-PC/WT

Warranty

• Limited lifetime warranty

For complete warranty information go to www.graff-faucets.com/en-nam/warranty

