60 x 36 x 80 inches



## **FEATURES**

- Tub-shower
- Subway tile finish
- Ergonomic backrest
- Slip-resistant textured bottom
- Left or right hand drain
- AcrylX<sup>™</sup> applied acrylic surface
- Lifetime limited warranty

# **OPTIONS**

- Grab bar reinforcement
- Factory installed assisted care grab bars
- Designer drain, waste & overflow

# AQUATIC ADVANTAGE

- National distribution
- 7 manufacturing facilities
- Private fleet
- Centralized customer service
- Field support

## COLOR OPTIONS

Stock	Upgraded	Premium
White	Almond Biscuit/Linen Bone	Black Mexican Sand Sand Bar Sterling Silver



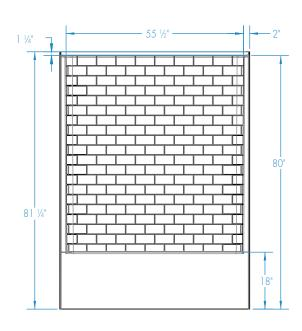


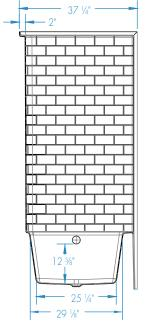


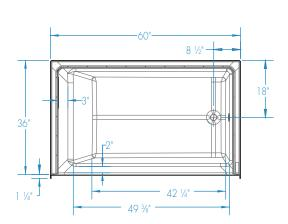
# 6036STT

60 x 36 x 80 inches









FEATURES lbs Dimensional Tolerance ± %". Dimensions needed for site preparation should be measured from the unit. Aquatic assumes no responsibility for preparatory work.

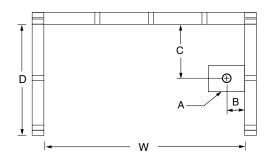
Model #	Material	Wall Finish	Jets	Motor	Controls	Drain	Net Wt.	Pkg. Wt.
Tub-Shower #6036STT	AcrylX™	Subway Tile	_	-	_	LH or RH	120	125

## **DIMENSIONS**

inches			
60			
37 1/4 / 36			
81 1/4 /80			
55 ½			
18			
18			
8 1/2			
2 / 3/4			

## FRAMING DIMENSIONS inches

Туре	<b>D</b> Depth	<b>W</b> Width	H Height	Α	В	С
Alcove	37 ½	60 1/8	-	Box Out	8 ½	18



## SUMP DATA

Top of Drain to Bottom of Overflow	Capacity to Overflow gal	Min. Operating	WIDTH @	centerline	DEPTH @ centerline	
		Capacity — gal	Тор	Bottom	Тор	Bottom
12 %	61	-	49 3/8	42 1/4	29 1/8	25 1/4