60 x 32 x 76 inches



FEATURES

- Tub-shower
- Smooth tile finish
- Ergonomic backrest
- Molded toiletry shelf
- Above-floor rough
- Slip-resistant textured bottom
- Left or right hand drain
- $\mathsf{AcrylX^{TM}}$ applied acrylic surface
- Lifetime limited warranty

OPTIONS

- Grab bar reinforcement
- Designer drain, waste & overflow
- Shower Door Series LO516

AQUATIC ADVANTAGE

- National distribution
- 7 manufacturing facilities
- Private fleet
- Centralized customer service
- Field support

COLOR OPTIONS

Stock	Upgraded	Premium
White	Almond Biscuit/Linen Bone	Black Mexican Sand Sand Bar Sterling Silver







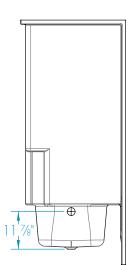
2603CTM

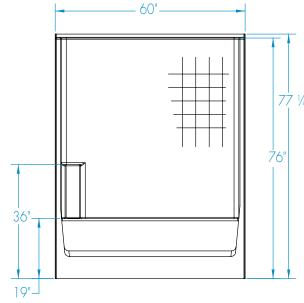
60 x 32 x 76 inches

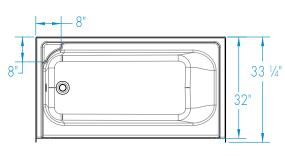


AFR: Allows for above the floor installation of waste, overflow and drainage.









FEATURES Ibs

Dimensional Tolerance ± %". Dimensions needed for site preparation should be measured from the unit. Aquatic assumes no responsibility for preparatory work.

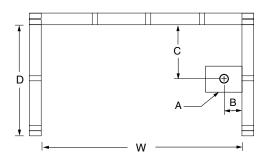
Model #	Material	Wall Finish	Jets	Motor	Controls	Drain	Net Wt.	Pkg. Wt.
AFR Tub-Shower #2603CTM	AcrylX™	Smooth Tile	-	-	-	LH or RH	130	135

DIMENSIONS

Specifications	inches
Width: Overall / Net	60
Depth: Overall / Net	33 1/4 / 32
Height: Overall / Net	77 1/4 / 76
Enclosure Opening	56
Skirt Height	19
Drain Rough-In (from Back Wall)	16
Drain Rough-In (from Side Wall)	2
Drain: Diameter / Clearance	2 / 4 7/8

FRAMING DIMENSIONS inches

Туре	D Depth	W Width	H Height	А	В	С
Alcove	33 1/4	60 1/8	_	Box Out	2	16



SUMP DATA

Top of Drain to Bottom of Overflow	Capacity to Overflow gal	Min. Operating	WIDTH @	centerline	DEPTH @ centerline	
		Capacity —— gal	Тор	Bottom	Тор	Bottom
10 1/2	46	-	53 % 16	44	22 7/16	20 1/4