


### **A** form

## Technical data sheet



# Built-in basins EB.R800

Article number: 2203200000 Design partner: busalt design





### **Features**

Description EB.R800
Article number 2203200000
Standard colour White

Special surfaces White easy-clean (XXXX XXX 400)

White antibacterial (XXXX XXX 401)

Construction without faucet hole, with overflow

Special versions without overflow, special- or matt colour

Dimensions 31 1/2 x 17 3/4"

Material Glazed steel

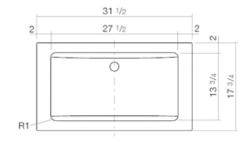
Net weight 16.53 lbs

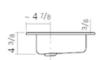
Installation for installation from above

Accessoires Bottle trap Sl.2, Bottle trap Sl.3, Drain valve VT.1

Faucet information Optimum point of impact approx. 7 1/4 – 9 1/2" from rear edge of basin.

Faucets with a vertical outlet and an aerator provide the optimum flow of water onto the surface below (angle of impact: 90°).





### Text for invitation to tender

Built-in basin, rectangular, 31  $1/2 \times 17 \ 3/4$ ", glazed inside and outside, without faucet hole, with overflow, including installation kit and overflow set

Brand: Alape Model: EB.R800