

TWO STATION A.D.A. WALL MOUNTED SINK WITH TUBULAR SUPPORTS

ELECTRONIC OPERATED





K-175 Electronic Faucets Included On All "EF" Models

ltem #:	Qty #:		
Model #:			
Project #:			









FEATURES:

8 1/2" high backsplash.

5" sink bowl depth.

Two stainless steel "Z" brackets supplied each unit.

One K-6 3 1/2" rear basket drain.

Two tubular stainless steel support brackets that allow full clearance underneath.

Electronic Operated: Includes two K-175 Electronic Faucets.

CONSTRUCTION:

All TIG welded.

Welded areas blended to match adjacent surfaces and to a satin finish.

Die formed tubular wall brackets.

MATERIAL:

All 14 gauge type "304" stainless steel.

1 5/8" tubular "304" stainless steel wall brackets. Stainless steel gussets.

MECHANICAL:

Single faucet hole punch at each station.

		# of Faucets Sink	# OT		Cu.
Model #	Length	Accommodates	Wall Supports	Wt.	Ft.
FS-WM-40EFADA	40"	2	2	77 lbs.	15



MULTI-STATION ACCESSORIES & REPLACEMENT PARTS Description Model QTY: K-13 K-175 **€ 6** 3 1/2" Drain (1 1/2" I.P.S.) **K-06** Splash Mount Faucet Mounting Kit **K-13** Stainless Steel Soap Dispenser (Wall Mount Only) Single Hole, Splash Mounted 3-1/2" Electronic Faucet **K-175 K-411** Strainer Plate for 3-1/2" Drain K-508 Special Sizing Charge (Larger Size Cut Down To Smaller Size) K-06 **TA-19** Adjustable Stainless Steel Wall Mount Flange K-6 K-411

Ships UPS

Standard Faucets conform to NSF 61 Standard 9 and compliance to AB 1953 Standards.

MARNING: Equipment that include faucets on this page may contain a chemical known to the State of California to cause cancer, birth defects or other reproductive harm.



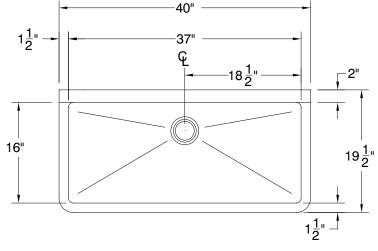
Customer Service Available To Assist You 1-800-645-3166 8:30 am - 7:00 pm E.S.T.

For Orders & Customer Service:

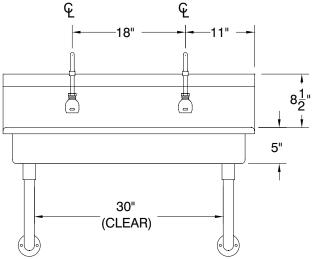
Email: customer@advancetabco.com or Fax: 631-242-6900

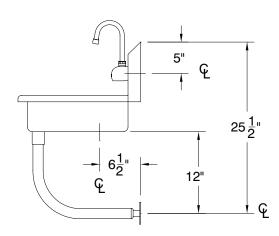
For Smart Fabrication™ Quotes: Email: smartfab@advancetabco.com or Fax: 631-586-2933 TOL ± .500" ALL DIMENSIONS ARE TYPICAL

FS-WM-40EFADA









77 Lbs.

